

MICHIGAN MEDICINE UNIVERSITY OF MICHIGAN

**COMMUNITY HEALTH SERVICES** 

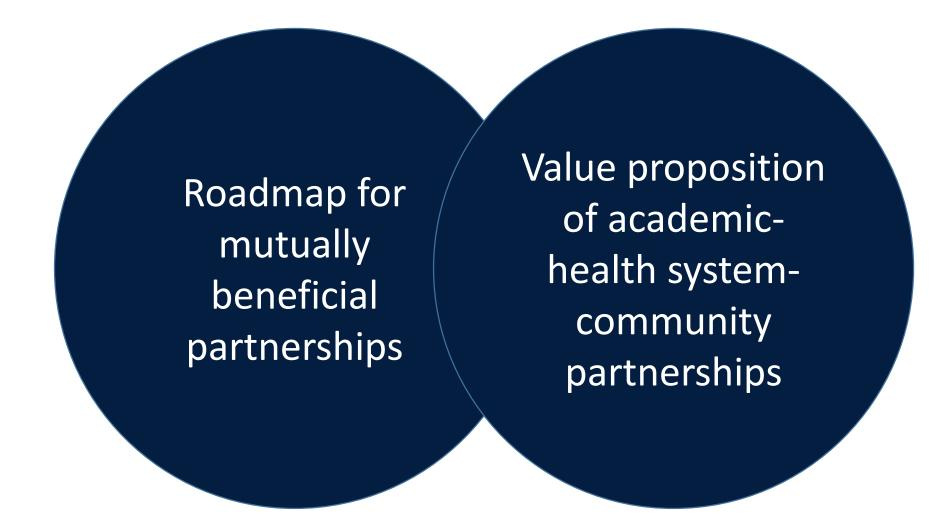
Collaborative
Community
Assessments for
Prioritization &
Training

Communities Joined in Action April 25, 2019

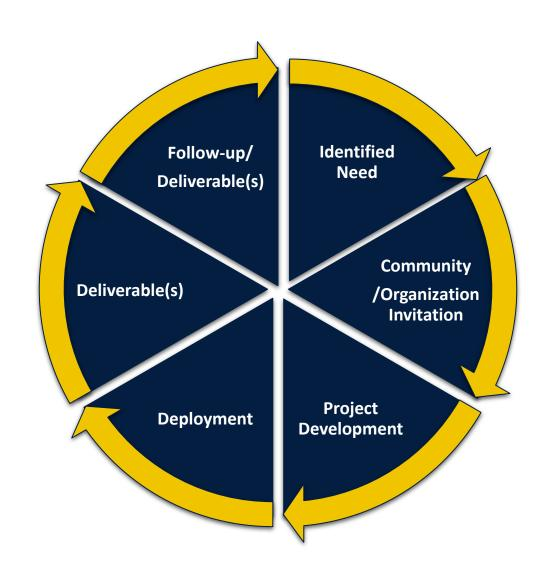




## Goals



# Partnership Approach – Surge Capacity Model









# Community Health Needs Assessment



### Hospital Partnership for CHNA







#### **CHNA Process**





#### Washtenaw County (2017 Census Data)

Population size: 361,509

% under 18: 13%

% White: 74%

% Black: 12%

% Asian: 9%

% Hispanic/Latino: 5%

% High School: 95%

Median Household Income: \$65,618

% Below Poverty Level: 15%

Health Rankings 4<sup>th</sup> out of 83 counties Life Expectancy: 81.6 (78.1 Michigan)

## **Priorities**











Community Health Needs Assessment Report

June 2016

# Missing Context






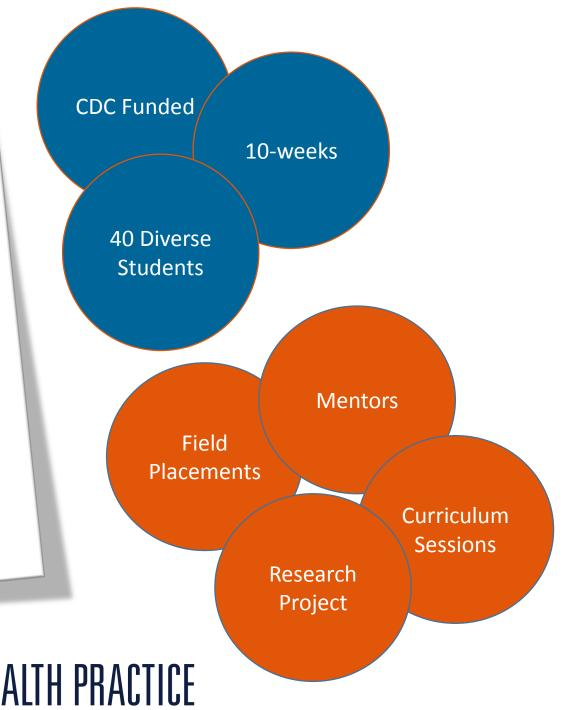
# **Community Perspective**



Project Development

# PUBLIC HEALTH PRACTICE







#### Teach

- Background& context
- Skills

#### Deploy

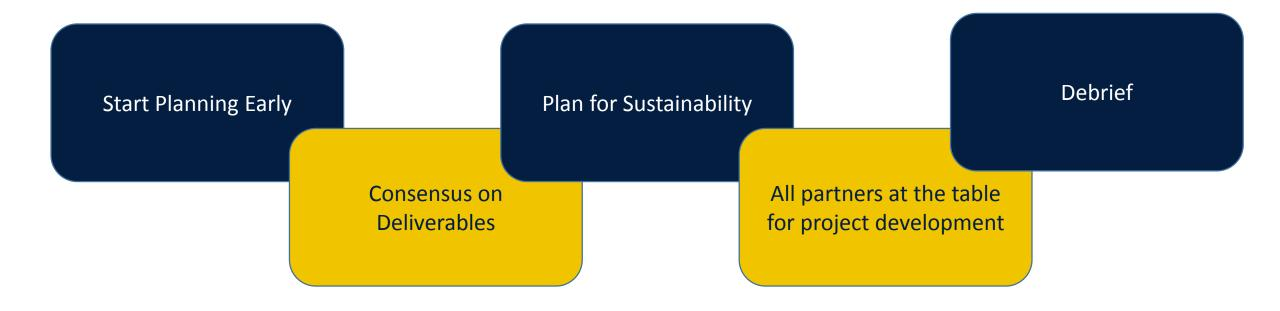
- Gather data& resources
- Review literature

#### Deliver

- Presentations
- Written reports



## Lessons Learned



Debrief

## Benefits of Collaboration





- Community engagement
- Contextual data background
- Outside perspective on the work
- Budget neutral

- Training the next generation
- Real world experience
- Community engagement
- Skill building
- Culturally appropriate communication

# Acknowledgements

